

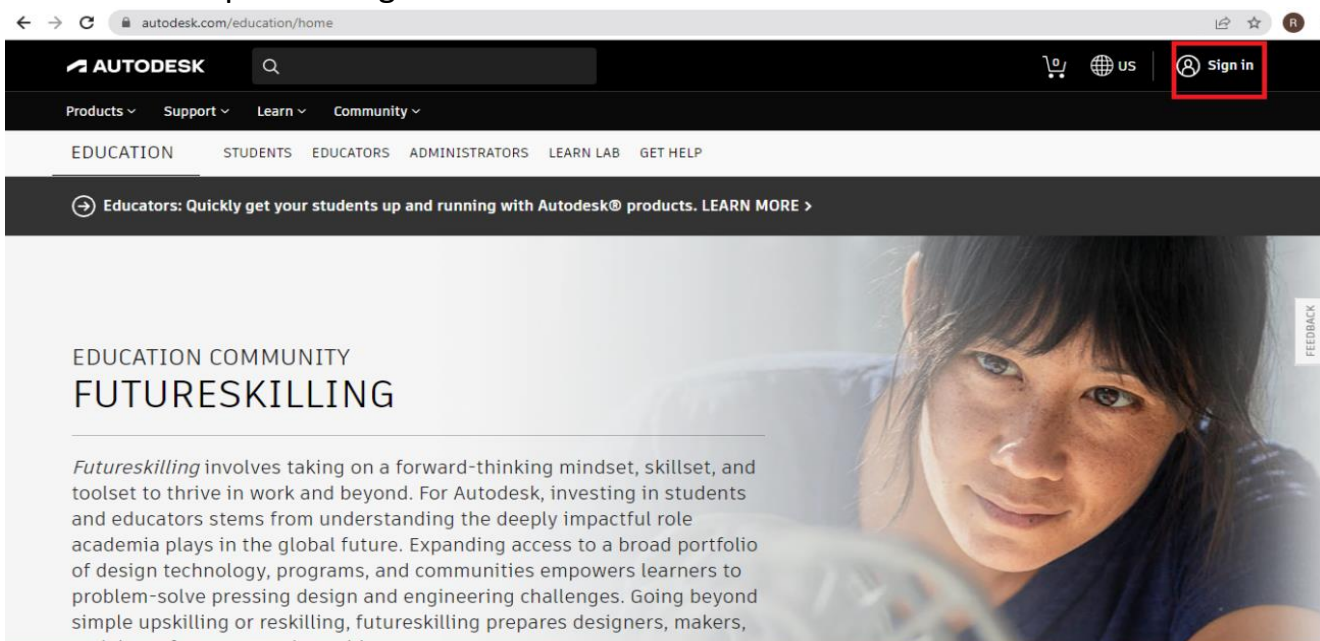


# Tutorial AUTOCAD IFSP – Câmpus Presidente Epitácio (Fevereiro/2022)

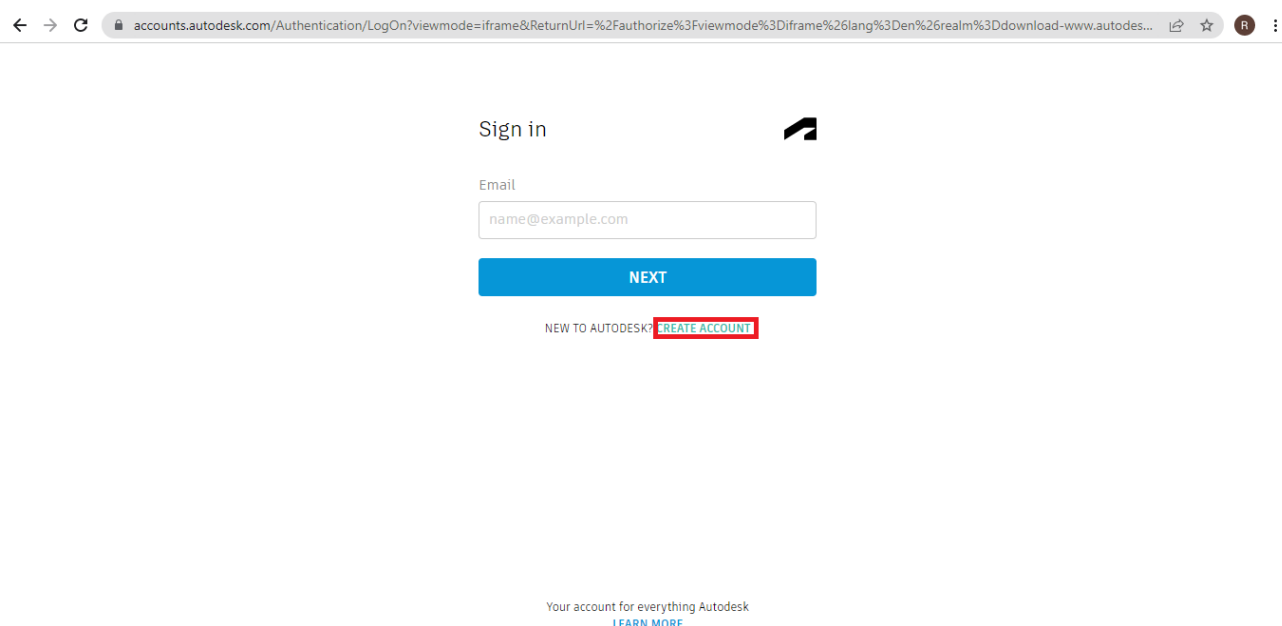
1. Acesse <https://www.autodesk.com/education/home>.

## Cadastro da Conta

2. Clique em “Sign in”.



3. Clique em “CREATE ACCOUNT”.



#### 4. Preencha os campos e depois clique em “CREATE ACCOUNT”.

← → ↻ accounts.autodesk.com/register?viewmode=iframe&ReturnUrl=%2Fauthorize%3Fviewmode%3Diframe%26lang%3Den%26realm%3Ddownload-www.autodesk.com%26ctx%... ☆ R

### Create account

First name Last name

Email

Confirm email

Password

☒ I agree to the [Autodesk Terms of Use](#) and acknowledge the [Privacy Statement](#).

**CREATE ACCOUNT**

ALREADY HAVE AN ACCOUNT? [SIGN IN](#)

Your account for everything Autodesk  
[LEARN MORE](#)

Nome e Sobrenome do aluno

E-mail do aluno

Confirmação do e-mail

Senha


Aceitar os termos do Autodesk

#### 5. Clique em “DONE”. (Caso deseje receber comunicações de marketing eletrônico da Autodesk sobre notícias, tendências, eventos, ofertas especiais e pesquisas clique no checkbox apontado).

← → ↻ accounts.autodesk.com/register?viewmode=iframe&ReturnUrl=%2Fauthorize%3Fviewmode%3Diframe%26lang%3Den%26realm%3Ddownload-www.autodesk.com%26ctx%... ☆ R

### Account created

This single account gives you access to all your Autodesk products

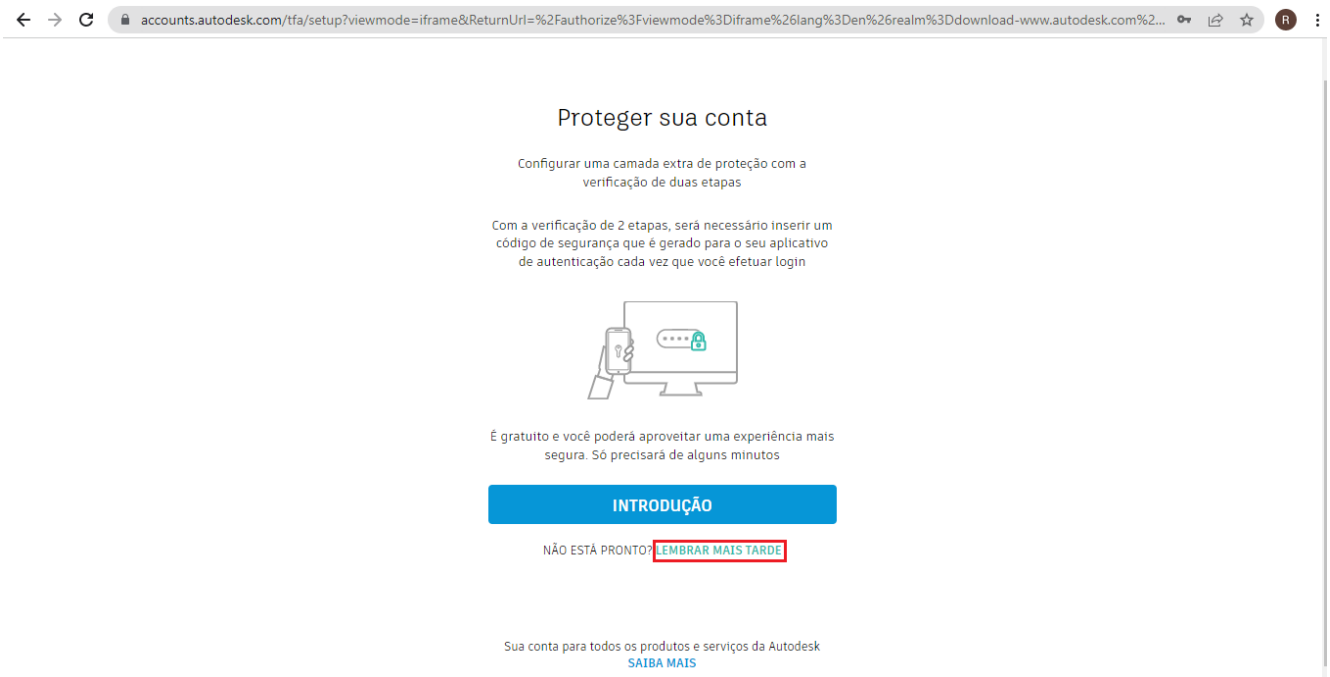


☐ Marque esta caixa para receber comunicações de marketing eletrônico da Autodesk sobre notícias, tendências, eventos, ofertas especiais e pesquisas. Você pode [gerenciar](#) suas preferências ou cancelar a assinatura a qualquer momento por meio do link de cancelamento localizado na parte inferior de qualquer e-mail de marketing. Para saber mais, consulte a [Declaração de privacidade da Autodesk](#).

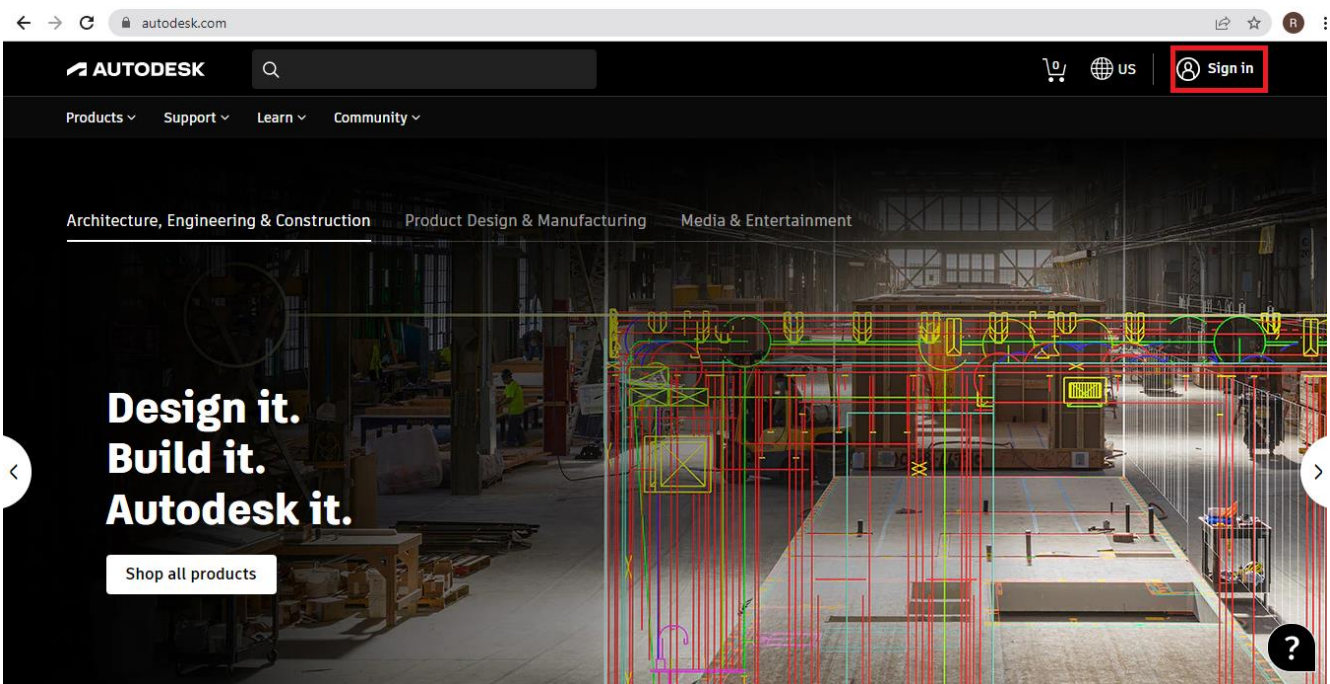
**DONE**

Your account for everything Autodesk  
[LEARN MORE](#)

6. Clique em “LEMBRAR MAIS TARDE”. (Caso deseje que sua conta fique mais segura, com a verificação em 2 etapas, clique em “INTRODUÇÃO” e siga o que solicitado no site).



7. Basta clicar em “Sign in” na página inicial de novo e inserir as informações da conta criada (e-mail e senha).



Sign in



Email

NEXT

NEW TO AUTODESK? [CREATE ACCOUNT](#)

Your account for everything Autodesk  
[LEARN MORE](#)



Welcome



Password

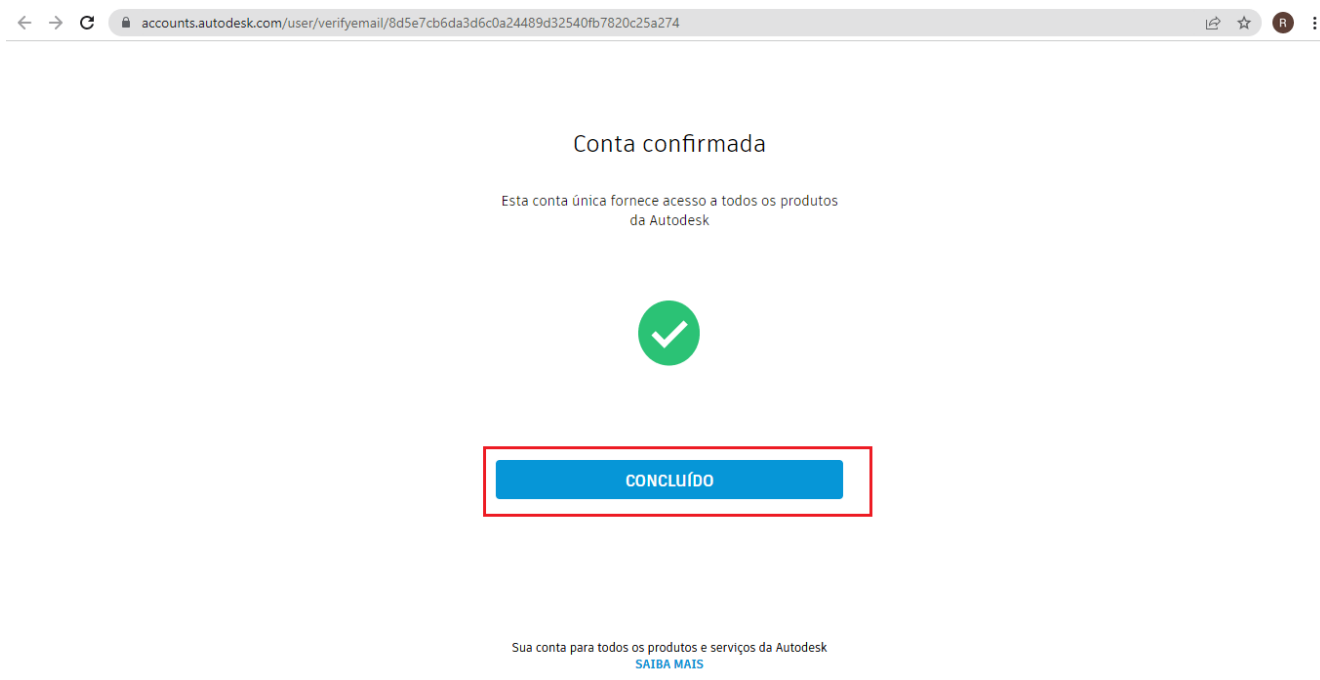
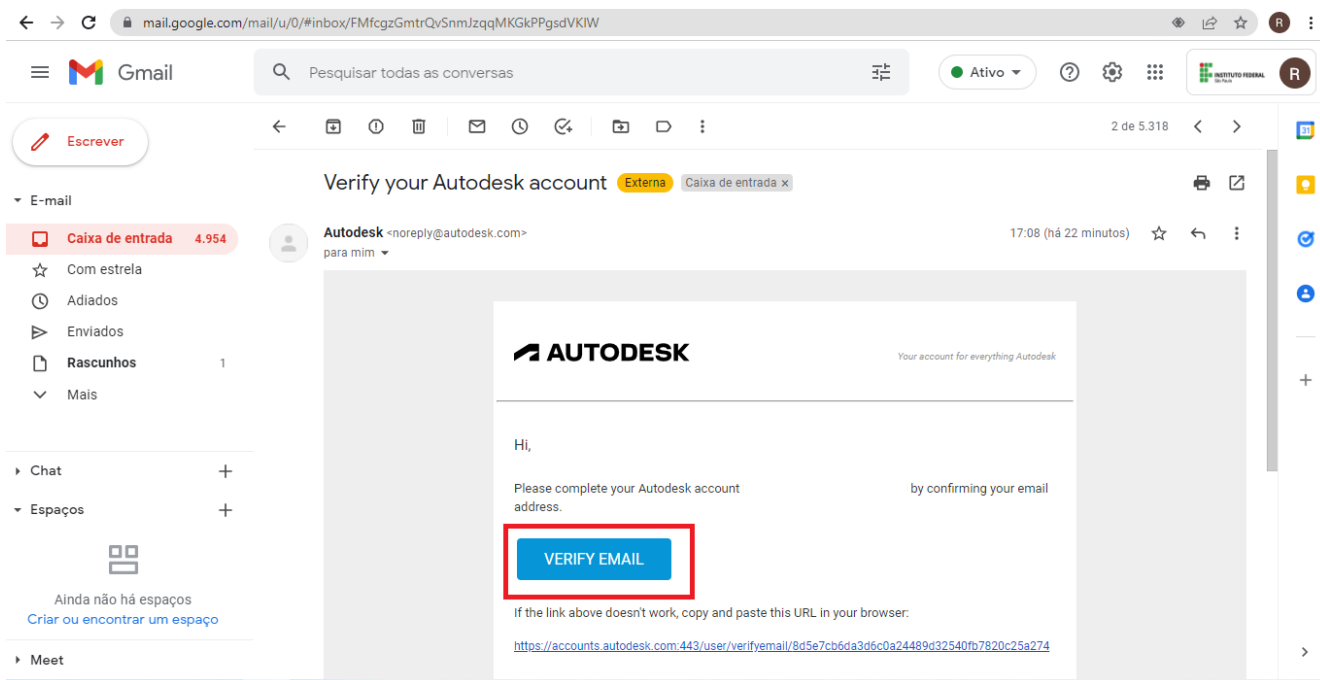
[FORGOT?](#)

SIGN IN

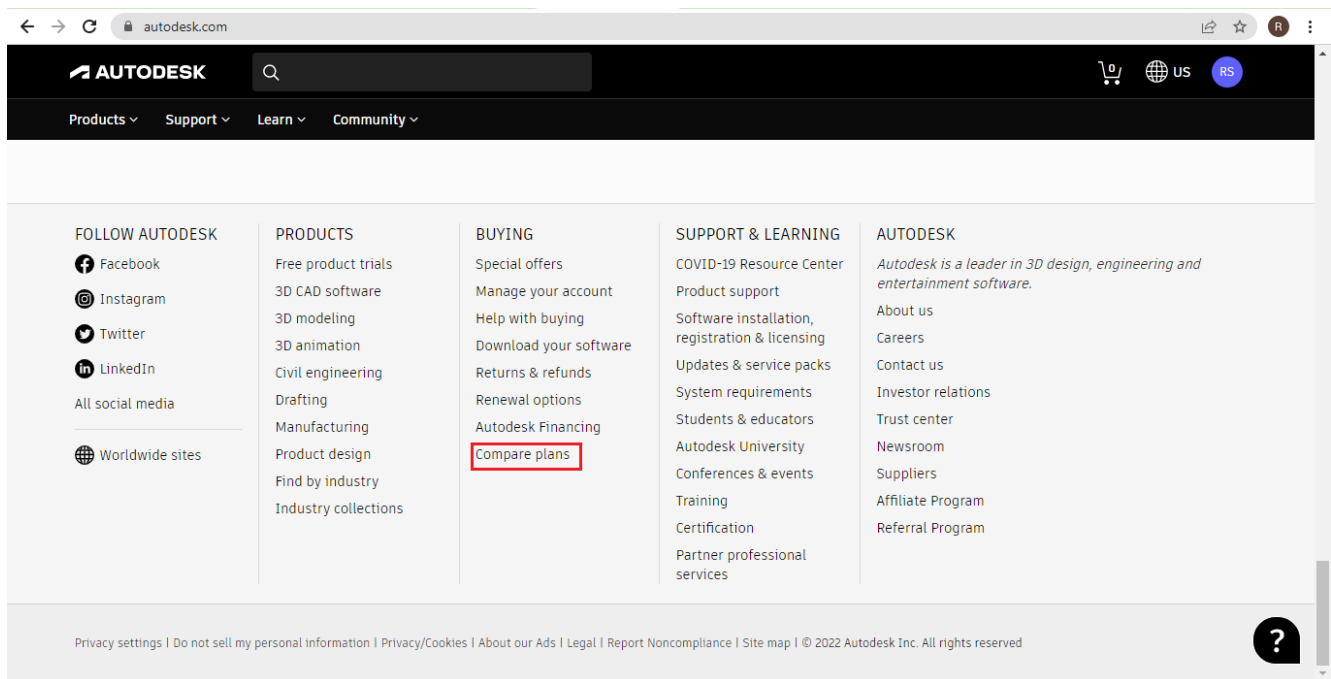
☐ Stay signed in

Your account for everything Autodesk  
[LEARN MORE](#)

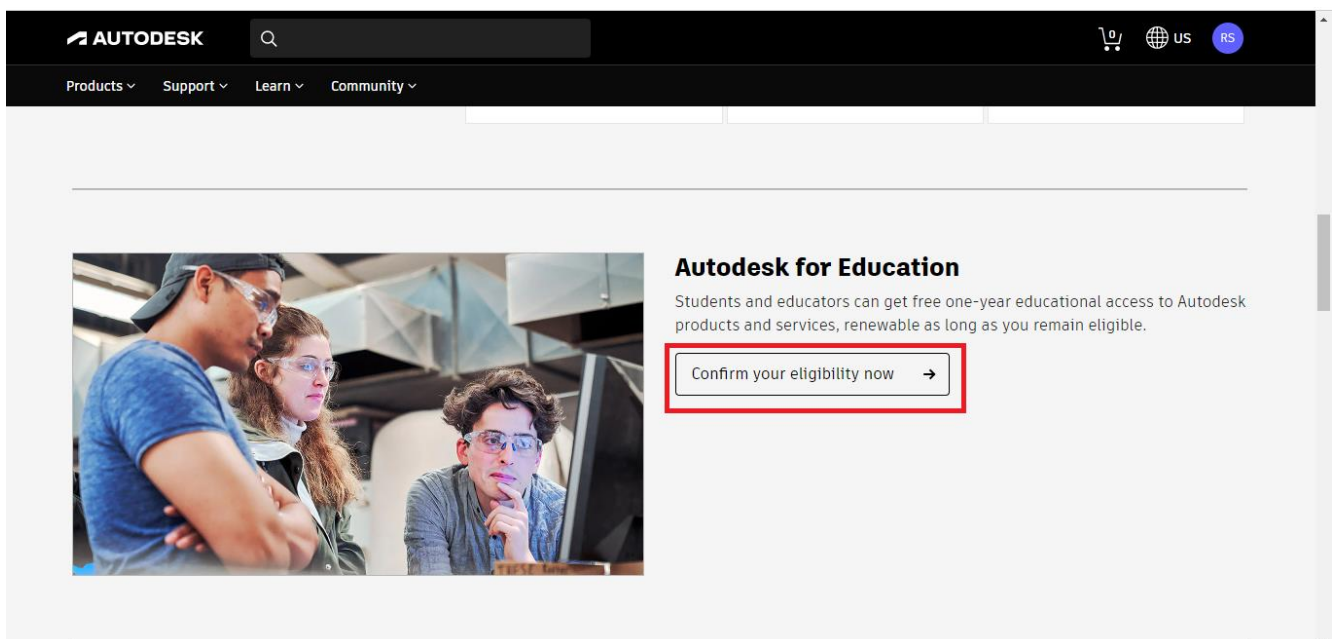
8. Abra sua caixa de e-mail e confirme a conta.



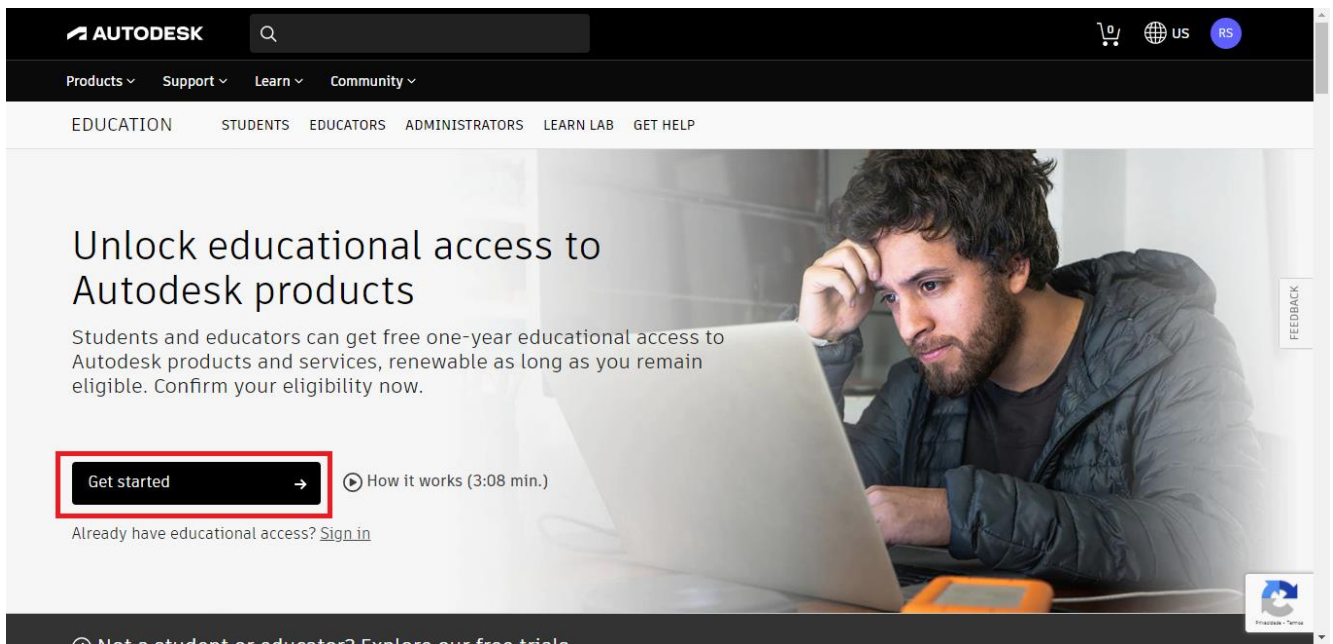
9. Agora é necessário confirmar a elegibilidade da conta, role a página inicial toda para baixo, no rodapé e clique em “Compare plans”



10. Role a página para baixo até encontrar “Autodesk for Education” e clique em “Confirm your eligibility now”



11. Clique em “Get started” e entre na conta de novo.



The image shows the Autodesk Education Access landing page. At the top is the Autodesk logo and navigation links: Products, Support, Learn, and Community. Below this is a sub-navigation bar with links for EDUCATION, STUDENTS, EDUCATORS, ADMINISTRATORS, LEARN LAB, and GET HELP. The main content area features a large background image of a man working on a laptop. The text reads: "Unlock educational access to Autodesk products". Below this, it says: "Students and educators can get free one-year educational access to Autodesk products and services, renewable as long as you remain eligible. Confirm your eligibility now." There is a "Get started" button with a right arrow, which is highlighted with a red box. Next to it is a video link "How it works (3:08 min.)". Below the button, it says "Already have educational access? [Sign in](#)". At the bottom left, there is a link "Not a student or educator? Explore our free trials". On the right side, there is a "FEEDBACK" button and a small Autodesk logo.

accounts.autodesk.com/Authentication/LogOn?viewmode=iframe&ReturnUrl=%2Fauthorize%3Fviewmode%3Diframe%26lang%3Den%26realm%3Ddownload-www.autodes...

Sign in




Email

NEXT

NEW TO AUTODESK? [CREATE ACCOUNT](#)

Your account for everything Autodesk  
[LEARN MORE](#)

< Welcome




Password [FORGOT?](#)

**SIGN IN**

☐ Stay signed in

Your account for everything Autodesk  
[LEARN MORE](#)

## 12. Preencha os campos do formulário e clique em “AVANÇAR”.

Configurar o perfil educacional 

Crie uma conta ou efetue login. Confirme sua elegibilidade ao acesso educacional do software e serviços da Autodesk.

Pais, território ou região da instituição educacional

Função educacional [O QUE É ISTO?](#)

Tipo de instituição

Data de nascimento


**AVANÇAR**

[JÁ TEM UMA CONTA? FAÇA LOGIN](#)

Sua conta para todos os produtos e serviços da Autodesk



← → ↻ accounts.autodesk.com/Education/RegisterUser?ReturnUrl=%2FAuthorize%3Fviewmode%3Diframe%26lang%3Den%26ui%3Deducation%26real%3Dwww.autodesk.co... ⌵ ⌵ ⌵

< Falta pouco. 

Para confirmar sua elegibilidade ao acesso educacional dos produtos da Autodesk, precisamos saber um pouco mais sobre você:

Nome da instituição educacional  
 Federal Institute of Education, Science and Technology of São Paulo - Presidente Epitácio Campus (Presidente Epitácio)

Inscrito a partir da data




Data prevista para a graduação

**AVANÇAR**






Sua conta para todos os produtos e serviços da Autodesk  
[SAIBA MAIS](#)


**13.** Provavelmente foi direcionado para página inicial, volte para a página de confirmar a legibilidade

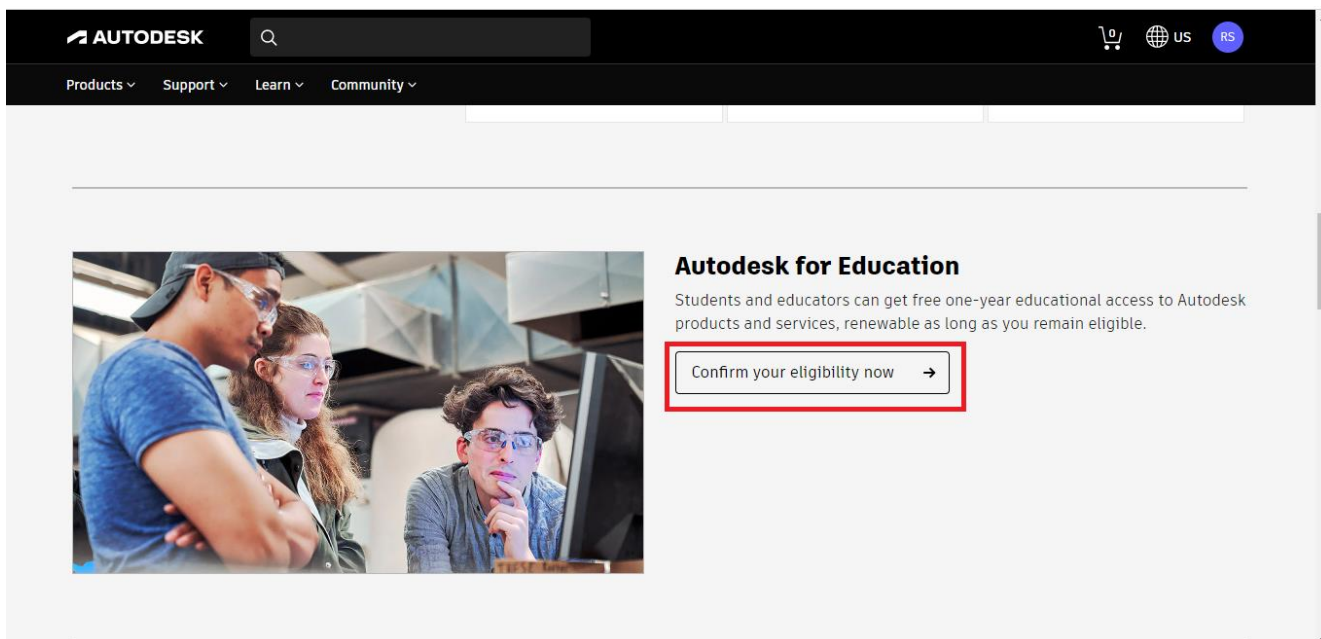
← → ↻ autodesk.com ⌵ ⌵ ⌵

**AUTODESK** 🔍   US  RS

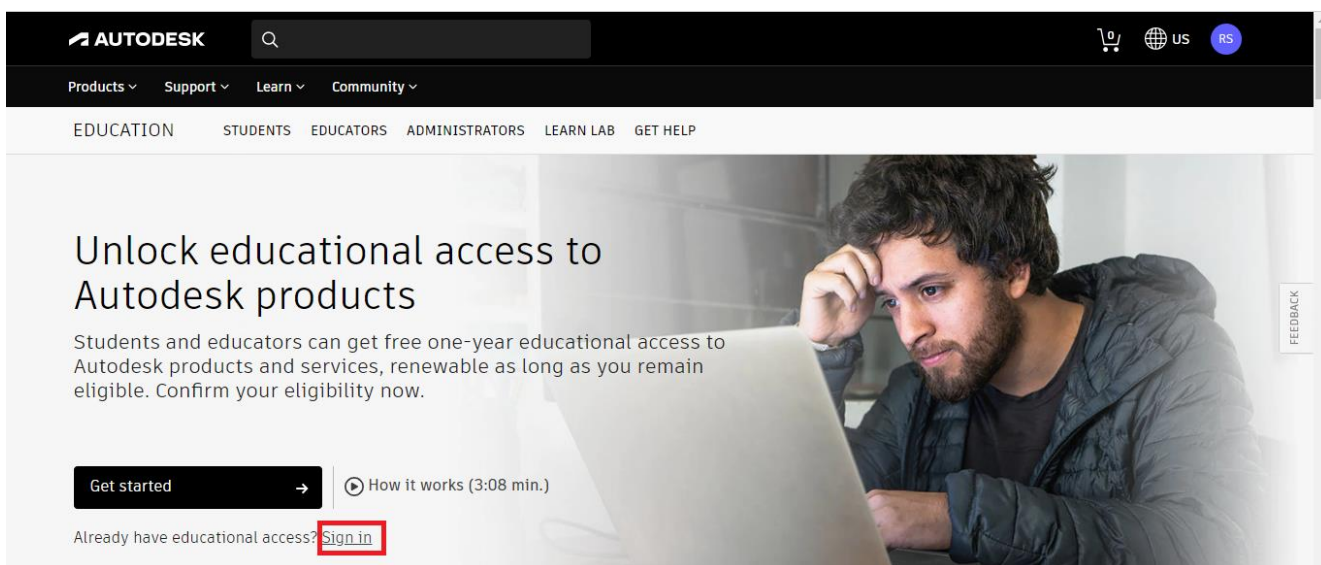
Products ▾ Support ▾ Learn ▾ Community ▾

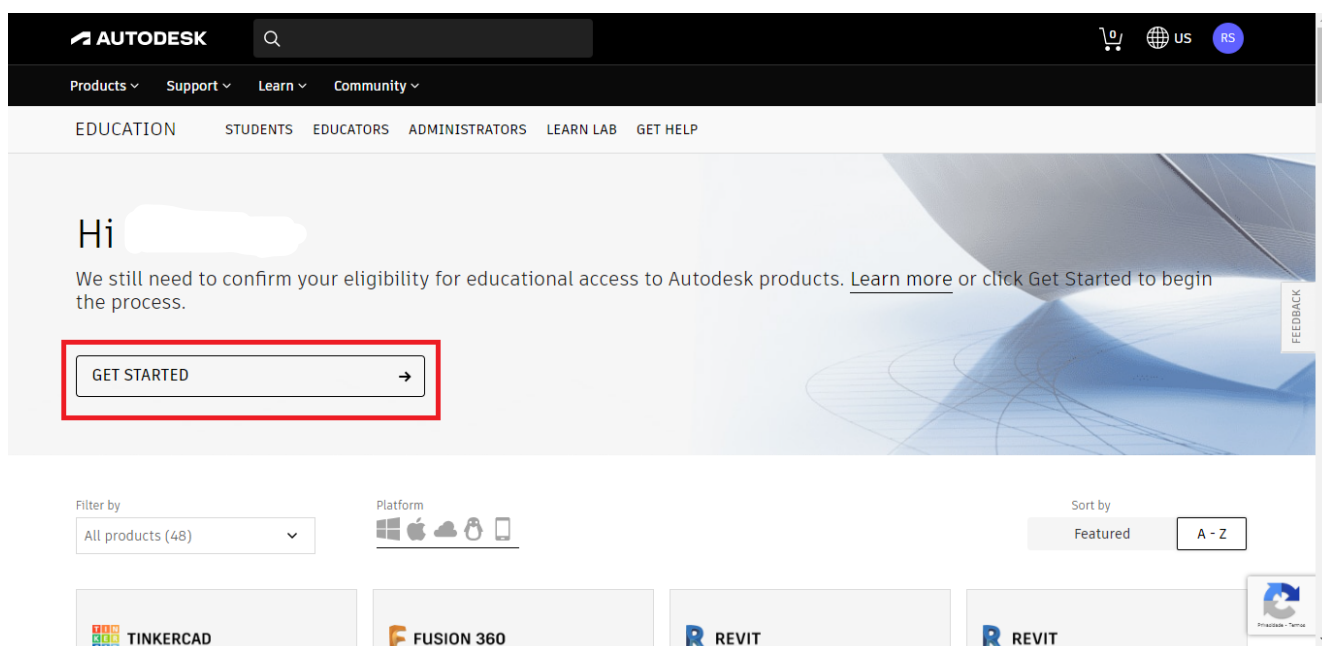
<b>FOLLOW AUTODESK</b> <ul style="list-style-type: none"><li> Facebook</li><li> Instagram</li><li> Twitter</li><li> LinkedIn</li></ul> <p>All social media</p> <p> Worldwide sites</p>	<b>PRODUCTS</b> <ul style="list-style-type: none"><li>Free product trials</li><li>3D CAD software</li><li>3D modeling</li><li>3D animation</li><li>Civil engineering</li><li>Drafting</li><li>Manufacturing</li><li>Product design</li><li>Find by industry</li><li>Industry collections</li></ul>	<b>BUYING</b> <ul style="list-style-type: none"><li>Special offers</li><li>Manage your account</li><li>Help with buying</li><li>Download your software</li><li>Returns &amp; refunds</li><li>Renewal options</li><li>Autodesk Financing</li><li><b>Compare plans</b></li></ul>	<b>SUPPORT &amp; LEARNING</b> <ul style="list-style-type: none"><li>COVID-19 Resource Center</li><li>Product support</li><li>Software installation, registration &amp; licensing</li><li>Updates &amp; service packs</li><li>System requirements</li><li>Students &amp; educators</li><li>Autodesk University</li><li>Conferences &amp; events</li><li>Training</li><li>Certification</li><li>Partner professional services</li></ul>	<b>AUTODESK</b> <p><i>Autodesk is a leader in 3D design, engineering and entertainment software.</i></p> <ul style="list-style-type: none"><li>About us</li><li>Careers</li><li>Contact us</li><li>Investor relations</li><li>Trust center</li><li>Newsroom</li><li>Suppliers</li><li>Affiliate Program</li><li>Referral Program</li></ul>
---	--	--	---	--

Privacy settings | Do not sell my personal information | Privacy/Cookies | About our Ads | Legal | Report Noncompliance | Site map | © 2022 Autodesk Inc. All rights reserved 



14. Clique em “Sign in”, entre na conta novamente (caso necessário) e clique em “Get started”.





## 15. Clique em “CONFIRM”.

← → C autodesk.com/education/edu-software/overview?sorting=featured&filters=individual

Check that your information below is correct, then click Confirm

All fields must be accurately completed to confirm your eligibility for educational access to Autodesk products. Thank you for helping us provide Autodesk tools for legitimate educational use around the globe.

Email

Wrong email address? [Update address](#)

First name Last name

Country or region of your educational institution Institution type

Brazil University/Post-Secondary

Name of educational institution Date of birth

Federal Institute of Education, Science and Technol

CONFIRM Cancel

## 16. Acesse o SUAP, clique no seu perfil, depois em “Documentos” e “Declaração de Matrícula”.

suap.ifsp.edu.br

**suap**

FIQUE ATENTO!  
Até 20/02/2022 23:59  
Inscrever-se em: **PEP - Edital 008/2022**

PROCESSOS ELETRÔNICOS

Todos os Processos

Busca Rápida:  
Processo Eletrônico

CALENDÁRIO ACADÊMICO

FEVEREIRO

Dom	Seg	Ter	Qua	Qui	Sex	Sab
		1	2	3	4	5
6	7	8	9	10	11	12
13	14	15	16	17	18	19
20	21	22	23	24	25	26
27	28					

De 2/2 a 4/2: Espaço Pedagógico De 7/2 a 1/7: 1ª Etapa

Acessar Calendário Completo

FEVEREIRO - VACINE-SE

**Vacine-se!**

Diante do surto de coronavírus (SARS-CoV-2) em 31 de janeiro de 2020 a OMS declarou o mais alto nível de alarme, de âmbito internacional. Após a aprovação pelas agências reguladoras no primeiro semestre de 2021 iniciaram-se as aplicações das vacinas no país.

suap.ifsp.edu.br/edu/aluno tab=dados\_academicos

**suap**

Visualizar Processos de Interesse Editar Documentos

Histórico Parcial  
**Declaração de Matrícula**  
Declaração de Carga-Horária Integralizada  
Comprovante de Dados Acadêmicos  
Matriz Curricular  
Declaração de Vínculo

Dados Gerais

Nome		Situação	
Matrícula		Ingresso	
CPF			
Período Referência	7º		
Curso	PEPBAC.CPU.2017 - BACHARELADO EM CIÊNCIA DA COMPUTAÇÃO (Câmpus Presidente Epitácio)		
Matriz	228 - Matriz curso PEP110000 - BACHARELADO EM CIENCIA DA COMPUTAÇÃO	Qtd. Período	
Situação Sistêmica	Matriculado no SUAP	Data da Migração	
Impressão Digital	Não		
Emitiu Diploma	Não		

[https://suap.ifsp.edu.br/edu/declaracaomatrícula\\_pdf/173420/](https://suap.ifsp.edu.br/edu/declaracaomatrícula_pdf/173420/)

17. Faça download desse arquivo pdf, envie em “Drag documents here, or browse” e clique “SUBMIT”.

3. A date within the current school term.

Preferred documents include:

- Transcript
- School-issued confirmation letter
- A copy of your student ID (photo ID not required)

Supported file types: JPEG, PDF, PNG, GIF

download.pdf

Drag documents here, or  
browse

NOTE: If your uploaded document is too fuzzy to read, does not show your full and legal name, or shows a name different from the one you used for this Autodesk account, you will not be able to complete the confirmation process. Please do not include any confidential information in the document you upload, such as social security numbers or banking details. Please ensure any sensitive information is blacked out before you upload your document.

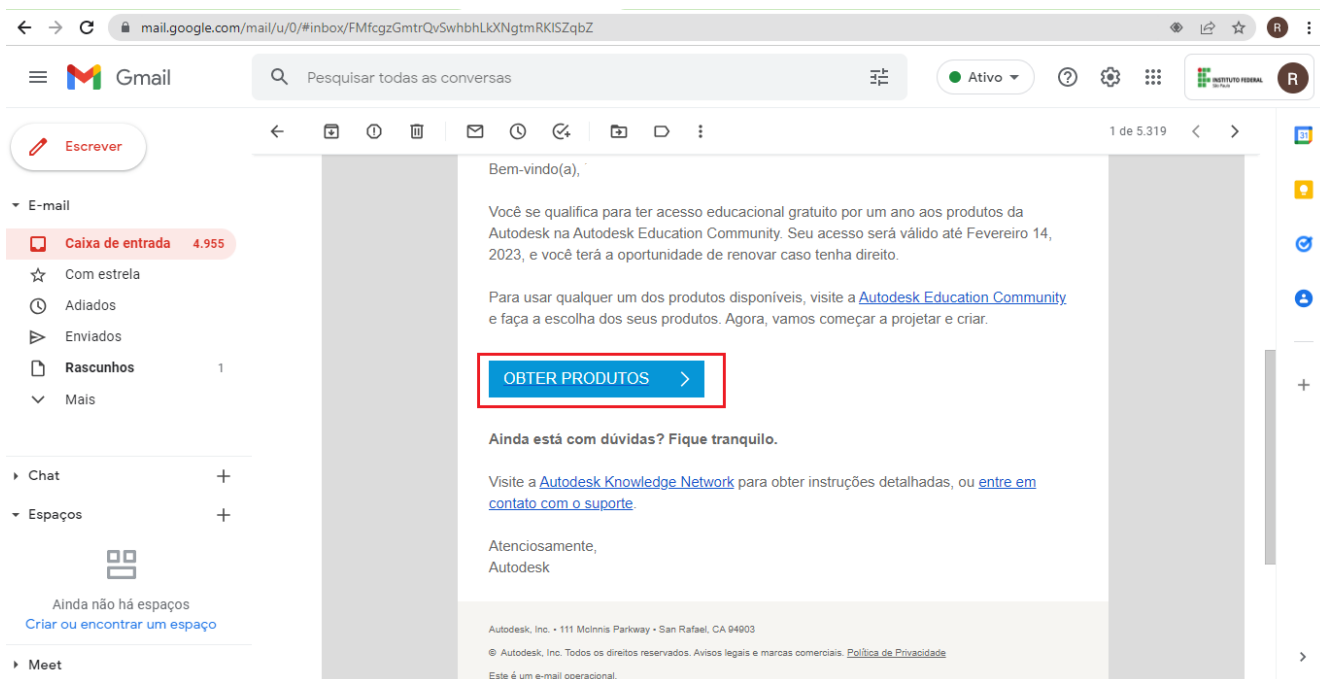
**SUBMIT** Cancel

Identity services powered by SheerID [SheerID FAQs](#)




School letterhead with full name of student or faculty member, school name, and date

School ID ID badge with full name of student or faculty member, school name, and date, photo not required


18. No máximo em 20 minutos, chegará um e-mail confirmando sua legibilidade, clique em “OBTER PRODUTOS”.



19. Desça até encontrar o Autocad e clique em “Get started”, será necessário entrar na conta de novo.

← → ↻ [autodesk.com/education/edu-software/overview?sorting=featured&filters=individual](https://autodesk.com/education/edu-software/overview?sorting=featured&filters=individual)   




Simple 3D design and 3D printing app

Platform: 

**Get started** >


Software or Browser Access

Cloud-based CAD, CAM, CAE, and PCB software. Continue for access, then install Fusion 360 (multiple languages available) or run Fusion 360 from [fusion.online.autodesk.com](https://fusion.online.autodesk.com)

Platform:   

**Get started** >

Plan, design, construct, and manage buildings with powerful tools for Building Information Modeling.


Platform: 

**Get started** >

Revit Generative Design

Note: this product requires Autodesk Revit 2021.

Quickly generate design alternatives based on your goals, constraints, and inputs to give you higher-performing options for data-driven decision making.


Platform: 

**Get started** >

**A** AUTOCAD

Software for 2D and 3D CAD.


Includes access to AutoCAD Architecture, Electrical, Mechanical, Map3D, MEP, Plant 3D and AutoCAD Raster Design

Platform: 

**Get started** >

**A** AUTOCAD FOR MAC


Software for 2D and 3D CAD

Platform: 

**Get started** >

**I** INVENTOR PROFESSIONAL


Professional-grade product design and engineering tools for 3D mechanical design, simulation, visualization and documentation

Platform: 


**Get started** >

**3** 3DS MAX

3D modeling, animation, and rendering software for games and design visualization

Platform: 

**Get started** >

FEEDBACK 

Sign in




Email

**NEXT**

NEW TO AUTODESK? [CREATE ACCOUNT](#)

Your account for everything Autodesk  
[LEARN MORE](#)

< Welcome



Password [FORGOT?](#)











**SIGN IN**


☐ Stay signed in

Your account for everything Autodesk  
[LEARN MORE](#)

20. Por fim, desça de novo até o Autocad, clique em “Get product” e “INSTALL”.

← → ↻ 🔒 autodesk.com/education/edu-software/overview?sorting=featured&filters=individual ⌵ ☆ R ⋮

<p>Simple 3D design and 3D printing app</p> <p>Platform: </p> <p><b>Get started</b> &gt;</p>	<p>Software or Browser Access</p> <p>Cloud-based CAD, CAM, CAE, and PCB software. Continue for access, then install Fusion 360 (multiple languages available) or run Fusion 360 from <a href="https://fusion.online.autodesk.com">fusion.online.autodesk.com</a></p> <p>Platform:   </p> <p><b>Get started</b> &gt;</p>	<p>Plan, design, construct, and manage buildings with powerful tools for Building Information Modeling.</p> <p>Platform: </p> <p><b>Get started</b> &gt;</p>	<p>Revit Generative Design</p> <p>Note: this product requires Autodesk Revit 2021.</p> <p>Quickly generate design alternatives based on your goals, constraints, and inputs to give you higher-performing options for data-driven decision making.</p> <p>Platform: </p> <p><b>Get started</b> &gt;</p>
<p><b>A</b> AUTOCAD</p> <p>Software for 2D and 3D CAD.</p> <p>Includes access to AutoCAD Architecture, Electrical, Mechanical, Map3D, MEP, Plant 3D and AutoCAD Raster Design</p> <p>Platform: </p> <p><b>Get started</b> &gt;</p>	<p><b>A</b> AUTOCAD FOR MAC</p> <p>Software for 2D and 3D CAD</p> <p>Platform: </p> <p><b>Get started</b> &gt;</p>	<p><b>I</b> INVENTOR PROFESSIONAL</p> <p>Professional-grade product design and engineering tools for 3D mechanical design, simulation, visualization and documentation</p> <p>Platform: </p> <p><b>Get started</b> &gt;</p>	<p><b>3</b> 3DS MAX</p> <p>3D modeling, animation, and rendering software for games and design visualization</p> <p>Platform: </p> <p><b>Get started</b> &gt;</p>

FEEDBACK 

← → ↻

autodesk.com/education/edu-software/overview?sorting=featured&filters=individual#card-acdist

🔑 📄 ⭐ R ⋮

Platform: 🌩️

Get product >

Platform: 🪟 🍏 🌩️

Get product >

Platform: 🪟

Get product >

Platform: 🪟

Get product >

**A** AUTOCAD

Windows ▾ 2022 ▾ English ▾

INSTALL ▾

Software for 2D and 3D CAD

Platform: 🍏

Get product >

**I** INVENTOR PROFESSIONAL

Professional-grade product design and engineering tools for 3D mechanical design, simulation, visualization and documentation

Platform: 🪟

Get product >

**3** 3DS MAX

3D modeling, animation, and rendering software for games and design visualization

Platform: 🪟

Get product >

**M** MAYA

3D animation, modeling, simulation, and rendering software for film, games, and TV

**A** ADVANCE STEEL

3D modeling software for steel detailing


**A** ALIAS AUTOSTUDIO

Automotive conceptual design, technical surfacing, and visualization.

**A** ALIAS CONCEPT

Automotive conceptual design, technical surfacing, and visualization.

FEEDBACK

 Autodesk - Terms